## Floor Framing

Sleepers, box joists PT fir.
Interior floor joists 2x4 untreated fir.
End nail sleepers to box joist.
Toe nail interior joists to sleepers.
Use galvanized nails on all PT lumber.

3/4 T&G Ply

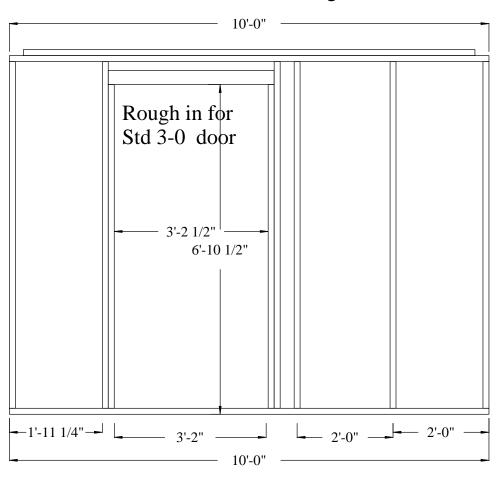
10'-0" 2'-0" 2'-0" -3/4 in 5 1/2 in -1 1/2 in ·3 1/2 in <sup>L</sup> —3 1/2 in

6 x 10 Storage Shed Scale: 1/2"=1'

Drawn By: M. Spiess

Date: 02/20/15

## Side Wall Framing

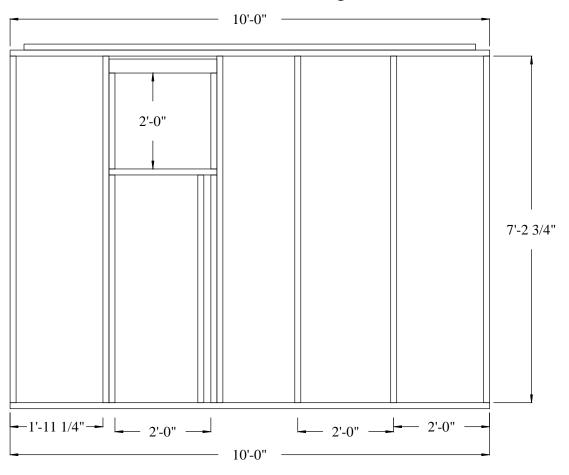


6 x 10 Storage Shed Scale: 1/2"=1'

Drawn By: M. Spiess

Date: 02/20/2105

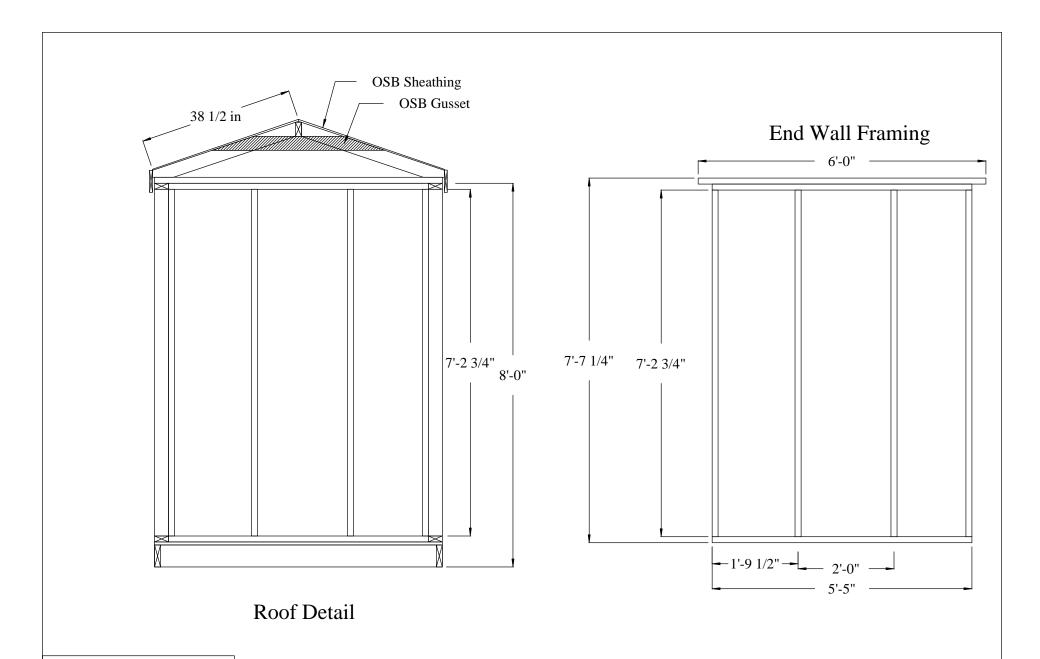
## Side Wall Framing



6 x 10 Storage Shed

Scale: 1/2"=1'

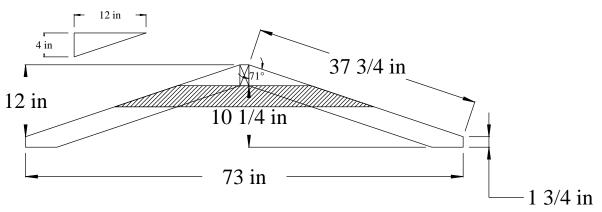
Drawn By: M. Spiess Date: 02/20/2015



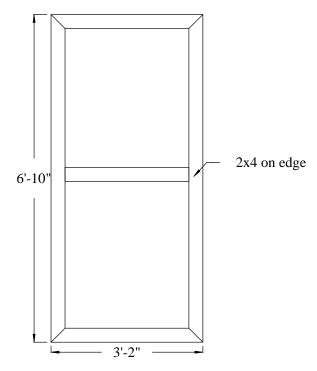
6 x 10 Storage Shed

Scale: 1/2"=1'

Drawn By: M. Spiess Date: 02/20/2015



## Rafter Detail



Door Framing

Screw corners and center together with 4" deck screws. Nail on panel with glue. Apply RS trim.

6 x 10 Storage Shed Scale: 1/2"=1'

Drawn By: M. Spiess Date: 02/20/2015